Application statistics 1 to 31 July 2022

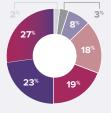




APPLICATION TOTALS

13





AGE

20-30 years of age, 8
31-40 years of age, 60
41-50 years of age, 75
51 - 60 years of age, 86
61 - 70 years of age, 26
71+ years of age, 24
Unknown, 6

1⁵ 42^s 40^s

2%

STATEMENT OF REASON

Not a criminal conviction, 9
 Appeal process available, 39
 Vexatious or not in good faith, 0
 Application withdrawn, 2
 Not in the interests of Justice, 36
 Applicant deceased, 1
 Active appeal on same grounds, 2
 Other, 1

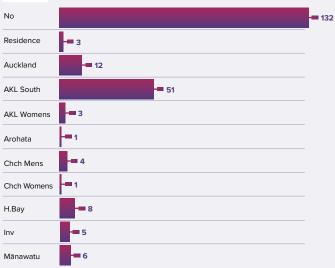


CASE AGE

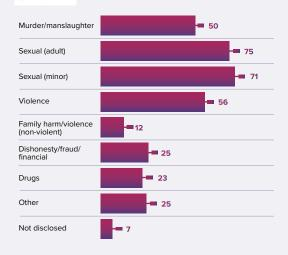
1-5 years, 122
 16-20 years, 18
 6-10 years, 78
 21+ years, 24
 11-15 years, 28
 Not disclosed, 45

2020 2021 2022 July 43 18 7 18 19 August September 19 5 October 21 4 8 November 24 December 17 6 23 January 1 12 February 8 March 7 7 15 April 5 May 9 6 13 June 7

IN PRISON



OFFENCE TYPE



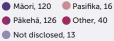


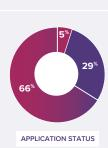
20

93°

🛑 Male, 292 🔵 Female, 23



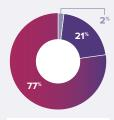




SENTENCE REVIEW ONLY

No, 279 Yes, 36

Initial Assessment, 209
 Not accepted, 0
 On hold, 0
 Closed, 90
 Investigation, 16



COMPLETED APPEALS

To be verified, 2 NA, 4

No, 76

Yes, 233

CONVICTED WITH OTHERS

No, 241
 Yes, 67
 Not disclosed, 7